
MOD.TNIO9-THDIJ

SPIRIT Collection

The balance between tubular structures gives the SPIRIT collection a distinctive three-dimensional expression. To enhance the experience of its ultramodern appearance, we chose to introduce the collection in Rose Gold/Black and Titanium/Black.

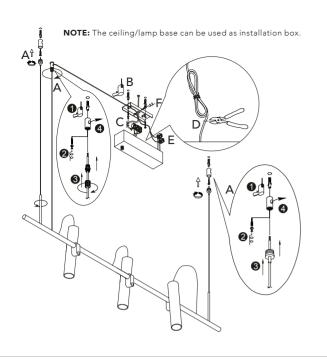


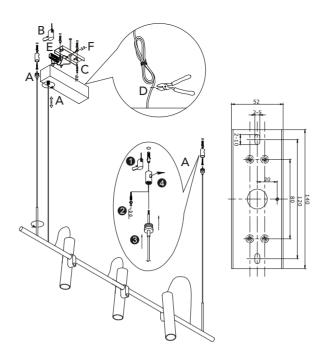
SPIRIT S User instructions





LIGHT POINT





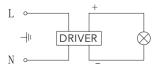


Installation instructions

- 1 Before installing, make sure the power supply is switched off.
- 2 Follow the steps as the figure for installation.
 - A loose the adjuster and adjust the cable to the length what you need.

 Then tighten the adjuster. If there is some extra cable in the base,
 pls cut it and re-connect the cable as the previous way.
 - B after drilling, pull out the wires.
 - C fix the bracket to the ceiling with screws.
 - D cut off excess wire
 - E connect the wires to the terminal block.
 - F fix the fixture to the bracket with screws.
- 3 After finishing every step, tighten the screws, have the fixture fixed, and then connect the power supply.

NOTE: In case of any doubt, please contact the qualified electrician.



General use

- The product is designed for indoor use only.
- The lamp gets hot after prolonged use, therefore, do not cover the product.

Cleaning instructions

- · Before cleaning, ensure that the power supply is switched off.
- · Wipe surface of lamp shade with a soft cloth.
- Do not use any abrasive cleaning tools such as steel wool, scouring sponges or stiff brushes.
- Never use strong cleaning agents such as white spirit, household glass cleaner or cellulose thinners.

Safety precautions

- The appliance should be installed, connected and tested by qualified electrician and in accordance with local regulations.
- Turn off the power supply before installation or maintenance of the lamp, and make sure that the cables are not squeezed or damaged by sharp edges during installation.
- The lamp should not be covered by insulation blankets or similar materials.

International warranty

Your product has gone through rigorous testing in order to live up to the highest quality standards. It therefore carries a 7-year warranty from the date of the original retail purchase receipt, covering defects in materials and workmanship when used normally in accordance with the published LIGHT-POINT guidelines.

These guidelines include but are not limited to information contained in technical specications, safety instructions and quick start guides. LIGHT-POINT is not responsible for damage arising from failure to follow instructions relating to the use of the product.

LIGHT-POINT is a registered trademark of NORDIC LIVING GROUP.

For more information, please visit

LIGHT-POINT.COM

